Instruction for Change Over Unit (Tank)

When one Tank is empty the change over unit automatically switches to the next Tank.

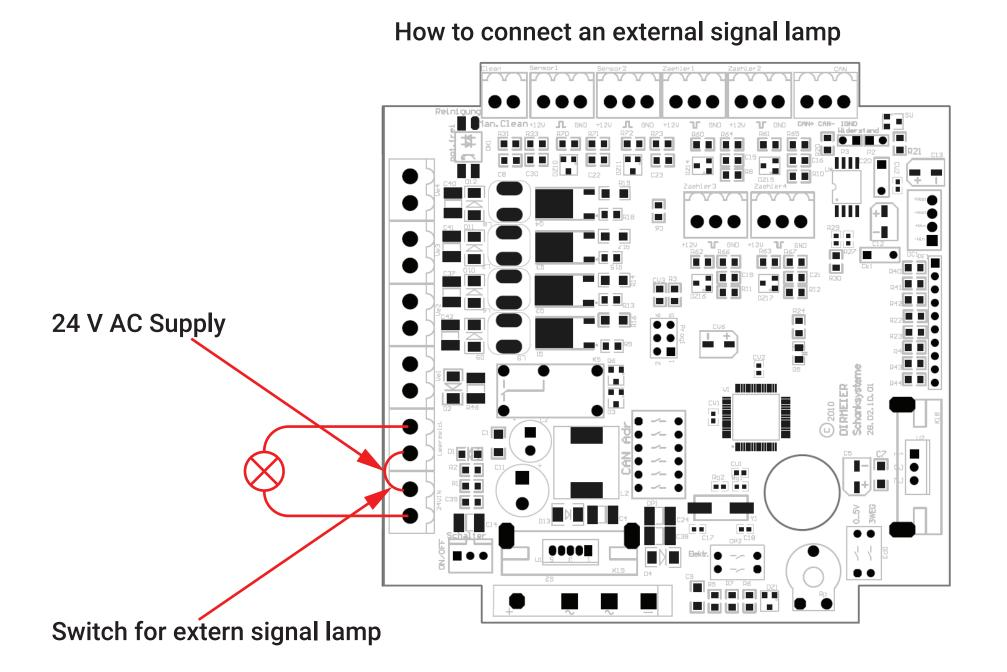
Proceed with the following steps:

- 1: Connect a new full Beer Tank.
- 2: Bleed the Fob Detector.
- 3: Release the float.
- 4: Reset the unit by pressing the "Reset" button.
- To enter cleaning mode, press the "Reset" -button for more than three seconds. In cleaning mode there will be no automatic switch.








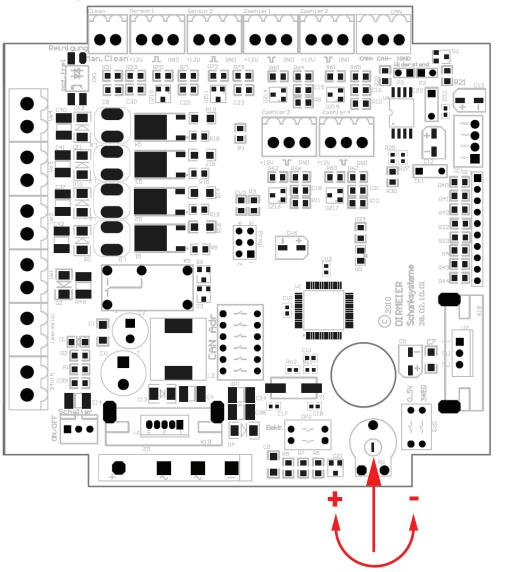




Adjustment of switching pressure



Potentiometer for adjustment of the switch pressure.



Potentiometer for adjustment of the switch pressure.

The potentiometer is set to ~ 1 bar Min. 0 Bar Max. 3 Bar